Volume changes in complex formation between crown ethers of cryptand-222 and alkali metals in various solvents

T.M. Letcher^(a), J.D. Mercer-Chalmers^(a), and R.L. Kay^(b)

- (a) University of Natal, Durban, South Africa
- (b) Carnegie Mellon University, Pittsburgh, U.S.A.

Abstract

The volume changes ΔV° in crown ether or cryptand-222 + metal salt reactions are large. These reactions are interesting in that the metal ion is apparently enveloped by the larger organic molecule and as a result these measurements can shed light on the processes involved. In this work, we have shown that ΔV° not only reflects the proposed simple mechanism but also is a measure of the electrostriction effect of the metal ion on the solvent.

INTRODUCTION

The reaction between some crown ethers or cryptand-222 and some metal ions are interesting in that the large host molecule appears to envelope the metal ion.⁽¹⁻²⁾ In this work, we have focussed on four crown ethers: 18-crown-6 ether (18C6E), dibenzo-18-crown-6 ether. (B218C6E), dicyclohexano-18crown-6 ether (C₂18C6E) and 15-crown-5 ether and cryptand-222 These compounds range in cavity size, solubility in (C222). various solvents and in rigidity. A number of laboratories have contributed to the results discussed in this paper. They include volume changes for reactions between the above host molecules and sodium, potassium and cesium chlorides and iodides. These metal ions range in ionic radii from a size which is smaller than that of the host ligand to that which is larger. Both chloride and iodides have been investigated in order to ascertain the effect of the "spectator ion", These reactions have been carried out in various solvents such as water, acetonitrile (AN), dimethylsulphoxide (DMSO) and methanol (MeOH). These ranged from being highly compressible to being weakly compressible. The reaction can be thought of

as the following:



 $M^+ X^- + CE \rightarrow M.CE^+ + X^-(1)$

The equilibrium constant for these reacts is important as it strongly influences the way the experiment and calculations are carried out. For the reaction⁽²⁾ in AN and in MeOH, log K = 4, where as for water log K = 0.3. The value of log K for the reactions in DMSO ranged from 1 to 3.

MEASUREMENTS

We have measured the volume changes at infinite dilution ΔV^{∞} , for the systems:

$$CE + MX \rightarrow MX.CE$$
 (2)

where $\Delta V^{\infty} = V^{\infty}_{\phi}(MX.CE) - V^{\infty}_{\phi}(MX) - V^{\infty}_{\phi}(CE)$ (3) and where V^{∞}_{ϕ} refers to the apparent molar volume V_{ϕ} extrapolated to infinite dilution. The quantity V^{∞}_{ϕ} is identical to the partial molar volume at infinite dilution $V_1(x_1 = 0)$ where 1 refers to the solute. Equation (3) can be expanded to

$$\Delta V^{\infty} = V^{\infty}_{\phi}(CE.M^{+}) + V^{\infty}_{\phi}(X^{\cdot}) - V^{\infty}_{\phi}(M^{+}) - V^{\infty}_{\phi}(X^{\cdot}) - V^{\infty}_{\phi}(CE)$$
(4)

i.e.
$$\Delta V^{\infty} = V^{\infty}_{\phi}(CE.M^+) - V^{\infty}_{\phi}(M^+) - V^{\infty}_{\phi}(CE)$$
 (5)

Hepler⁽³⁾ has shown that

$$V^{\infty}_{\phi}(M^{+}) = Ar^{3} - B/r \qquad (6)$$

where r is the ionic radius of the ion and A and B are empirical constants. Ar^3 is the contribution of the intrinsic volume of the ion while -B/r is the contribution of the electrostriction effect of the ion on the solvent. Rewriting (5) we have

 $\Delta V^{\infty} = \Delta V^{\infty}_{\phi} (CE.M^{+}) - V^{\infty}_{\phi} (M^{+}, \text{ intrinsic})$

-
$$V^{\infty}_{\phi}(M^+, \text{ electrostriction}) - V^{\infty}_{\phi}(CE)$$
 (7)

If the crown ether does not undergo a volume change on complex formation and the intrinsic volume of M⁺ is the same when bound to the CE, as it is in solution then,

 $\Delta V^{\infty} = V^{\infty}_{\phi}(M^{+}, \text{ electrostriction})$ (8) or using the Hepler notation:

$$\Delta V^{\infty} = B/r.$$
 (9)

EXPERIMENTAL (ref. 4)

The density d of each solution was obtained from the density of pure solvent d_o and the periods of vibration of the tube when it contained the solution (τ) and the pure solvent (τ_o) using the relationship

$$d = d_{o} + D(\tau^{2} - \tau_{o}^{2})$$
(10)

where D is the density meter constant. The apparent molar volume V is given by:

pparent motar volume
$$v_{\phi}$$
 is given by:

$$V_{\phi} = M/d_{o} - 1000(d - d_{o})d_{o}C$$
 (11)

where M is the molar mass of the solute and c the concentration.

At infinite dilution V^{∞}_{ϕ} of each non-ionic solute can be related to V_{ϕ} through

$$V_{\phi} = V_{\phi}^{\infty} + aC \tag{12}$$

where a is a constant.

For ionic species (MX) and (CE.MX) V_{ϕ} was related to V_{ϕ}^{∞} through

$$V_{\phi} - 2/3\delta_{v}C^{\nu_{2}} = V_{\phi}^{\infty} + bC$$
 (13)

where δ_v is the Debye Hückel term.

In our laboratory the V_{ϕ} values for the complex were obtained by weighing equimolar amounts of the crown ether or cryptand and the metal salt followed by dissolving the complex in one of the chosen solvents. The V_{ϕ} results extrapolated to infinite dilution were then used to calculate V_{ϕ}^{∞} using equation (3). The technique did not take into account any unreacted species as it was assumed that K was large and that almost all the reactant reacted. For log K = 4 this assumption is valid within experimental error. For the water system measured by H ϕ iland, a different technique was used

TABLE 1 : V_{ϕ}^{ϕ} FOR METAL SALTS IN VARIOUS SOLVENTS The results in parenthesis have been obtained from the literature.⁽⁴⁾

<u>1999 - 1999 - 1999 - 1999 - 1999 - 1999 - 1999 - 1999 - 1999 - 1999 - 1999 - 1999 - 1999 - 1999 - 1999 - 1999</u> 	МеОН	AN	DMSO
NaCl	-7.9 (-5.5)	-	-
ксі	(5.7)	_	_
CsCl	(16.2)	-	_
NaI	9.2 (12.7)	4.7 (4.7)	34.1 (33.4)
KI	20.2 (22.3)	16.4 (15.6)	40.8 (41.9)
CsI	30.8 (33)	27.7 (26)	53.2 (53.5)

which took unreacted species into account. Results for V_{ϕ}^{∞} for metal salts in solvent have been reported in the literature ⁽⁴⁾ and have been repeated in my laboratory. A summary is given in Table 1. Results for V_{ϕ}^{∞} for crown ether and cryptand-222 in various solvents is given in Table 2.

literature."			
	МеОН	MeOH AN	
18C6E	226.2	229.2	234.4
B ₂ 18C6E	279	270.9 (271.7)	288.7 (288.3)
C222	322.5	329.8	340.8
15C6E	184.3	185.3	192.8
C218C6E	319.9	325.2	352.6

TABLE 2 : V_{ϕ}^{∞} FOR CE COMPOUNDS IN VARIOUS SOLVENTS The result given in parenthesis has been obtained from the literature.⁽⁴⁾

The results for 18C6E have been graphed in Figure 1. Results for $V_{\infty_{\phi}}$ for the crown ether metal complex are tabled in Table 3. The data for 18C6E in MeOH has been graphed in Figure 2. Results for ΔV_{ϕ}^{∞} are given in Table 4(a), (b), (c) and (d). The results include ΔV^{∞} for the reaction of 18C6E, B₂18C6E, C222, 15C5E and C₂18C6E with NaCl, KCl, CsCl, NaI, KI and CsI in the solvents MeOH, AN, DMSO and water. The table also includes the Hepler calculated values of B/r.⁽³⁾

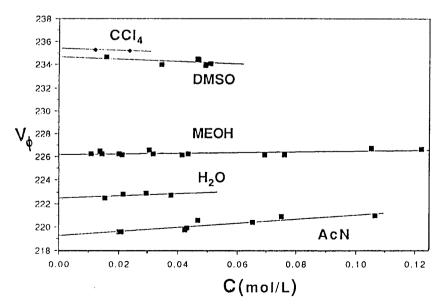


FIGURE 1: V. (18-CROWN-6 ETHER) VS C

422

TABLE 3 : V_{ϕ}^{∞} FOR METAL SALT-CROWN ETHER COMPLEX The results in parenthesis have been obtained from the literature.⁽¹⁾

Salt	V‴,(MeOH)	V°°•(AN)	V",(DMSO)	Salt	۷°°, (MeO	Н) V [∞] ,(АN)	V",(DMSO)
18C6E		<u> </u>		15C5E			·····
NaCl	233.0	-	-	NaCl	190.7	-	-
ксі	245.2	-	-	KCl	-	-	-
CsCl	249.9	-	-	CsCl	-	-	-
NaI	-	251.4	271.3	NaI	208.4	211.1	-
КI	261.5	260.9	277.9	ΚI	215.9	214.8	-
CsI	-	262.4	283.6	CsI	220.5	224.0	-
B,18C6E							
NaCl		-	-	C,18C6E			
ксі	-	-	-	NaC1	-	-	-
CsCI	-	-	- 1	KCl	-	-	-
NaI	300.8	(300.4)	(326.4)	CsC1	-	-	-
кі	312		(331.0) 330.3	NaI	347.8	355.6	377.9
CsI	315.6		(339.1) 339.9	KI	353.7	357.1	380.2
				CsI	358.4	364.2	395.5
C222							
NaCl	336.9	-	-				
KCl	329.5	-	-				
CsCl	347.7	-	-				
NaI	347.4,	353.3	384.9				
кI	355.4	362.5	391.8				
CsI	363.7	369.3	402.1				

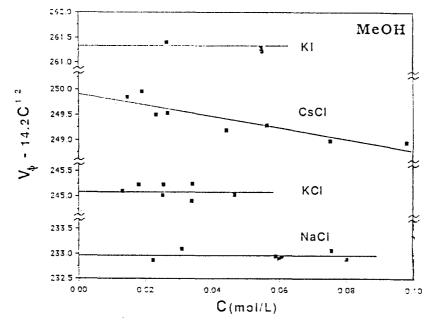


FIGURE 2: THE LIMITING APPARENT MOLAR VOLUMES OF 18-CROWN-6 ETHER COMPLEXES IN METHANOL

TABLE 4(a) : ΔV^{*}_{ϕ} FOR COMPLEXATION BETWEEN ALKALI METAL IONS AND CROWN ETHERS OR CRYPTAND-222 IN METHANOL AND HEPLER'S RESULTS

1	8C6E	B,18CGE	C222	15C5E	C218C6E	B/r ⁺
NaCl	(12)	(15)	15	14	_	18
KCl	(13)	(11)	13 (10	5) -	-	13
CsCl	(6)	(4)	10 ('	7) -	-	10
Nal	-	(9)	16	15	19	18
кı	(13)	(11)	13	11	14	13
CsI	-	(4)	10	1	8	10

The data in parenthesis refers to the literature^(4.6)

TABLE 4 (b) : ΔV_{ϕ}^{∞} for complexation between alkali metal ions and crown ethers or cryptand-222 in acetonitrile (AN) and hepler's results

1	8C6E	B218C6	Е	C222	15C5E	C218C6E	B/r ⁺
NaCl	-	_		-	-	-	25
KCl	-	-		-	-	-	18
CsCl	-	-		-	-	-	14
NaI	(28)		25	25	21	19	25
КI	(26)	(21)	22	16	13	12	18
CsI	(17)		17	11	-13	16	14

TABLE 4(c) : ΔV_{ϕ}^{∞} for complexation between Alkali Metal ions and crown ethers or cryptand-222 in dimethyl sulphoxide (dmso) and hepler's results

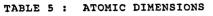
1	8C6E	B218C6E	C222	15C5E	C218C6E	B/r ⁺
NaCl	-	-	-	-	_	13
KCl	-	-	-	-	-	9
CsCl	-	-	-	-	-	7
NaI	(4)	4	2	-	-9	13
KI	(2)	(0)2	1	-	-13	9
CsI	(-4)	(-2) -3	3	-	10	7

The results in parenthesis have been obtained from the literature. $^{\left(4\right) }$

TABLE 4(d) : ΔV_{ϕ}^{∞} FOR COMPLEXATION BETWEEN CROWN ETHERS OR CRYPTAND-222 IN WATER AND HEPLER'S RESULTS The results given were reported by Høiland.⁽¹⁻⁸⁾

18C6E	B218C6E	C222	15C5E	C218C6E	B/r ⁺
laCl (12)	-	(14)	-	-	11
Cl (13)	-	(17)	-	-	8
SCl (9)	-	-	-	-	6
al –	-	-	-	-	11
- I	- -	-	-	-	8
si -	-	-	-	-	6

The atomic dimension of the crown ether cavity and the ionic radii is given in Table 5.



ligand	hole diameter/Å		
15C5	1.7 - 2.2		
18C6	2.6 - 3.2		
ion	ionic diameter/Å		
Na ⁺	1.9		
К+	2.7		
Cs ⁺	3.3		

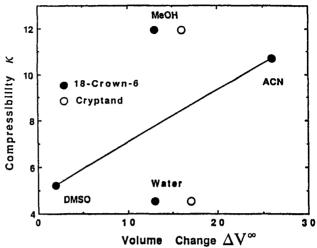


FIGURE 3: A PLOT OF SOLVENT COMPRESSIBILITY VS VOLUME CHANGE ΔV^∞ FOR 18C6E AND C222 WITH Na^+ IN MeOH, AN, DMSO AND H_2O

DISCUSSION

In most cases the reaction of 18C6E, C222, B_218C6E and C_218C6E with Na^+ or K^+ and in some cases Cs^+ ions result in

$$\Delta V^{o} = B/r$$

This gives credence to the simple concept of the host molecule enveloping the cation and also to Hepler's theory.⁽³⁾ This does seem to be true even in the case of the reaction of Cs^+ with 18C6E, B₂18C6E, C₂18C6E and C222 in spite of the fact that the diameter of the Cs⁺ is reported to be larger than the diameter of the cavity of the host ligand.

The ΔV^{∞} for the reactions of 15C4E with Cs⁺ ions in MeOH and AN is very much less than the calculated value of B/r and this could be a result of the incompatability of the host cavity and the Cs⁺ ionic diameter.

The ΔV_{ϕ}^{∞} results in DMSO do not appear to be related to B/r. This could be a result of the low value of the equilibrium constant for the reactions in DMSO or that a 1:2 complex takes

place between the ion and the host ligand in this solvent. It must also be remembered that our experimental technique is based on the fact that the equilibrium constant is large. Attempts to relate the ΔV_{ϕ}^{∞} values to the compressibility of the solvent (after all the compressibility should be closely related to the electrostruction effect of the ion on the solvent) proved invane. Results for 18C6E and C222 with Na⁺ in MeOH, AN, DMSO and H₂O are given in Figure 3.

(9)

Even the relationship between the partial molar compressibility of the ion (K⁺ in this case) vs ΔV^{∞} for 18C6E with K⁺ in MeOH, AN, DMSO and H₂O proved unsatisfactory as can be seen in Figure 4.

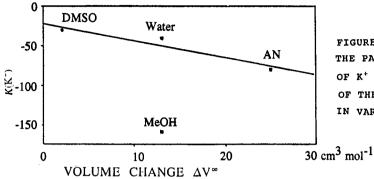


FIGURE 4: THE PARTIAL MOLAR COMPRESSIBILITY OF K⁺ VS ΔV^{\bullet} OF COMPLEX FORMATION OF THE 18-CROWN-6 ETHER, K⁺ COMPLEX IN VARIOUS SOLVENTS

It is interesting to note the volume differences between B_218C_{6E} and $18C_{6E}$ and C_218C_{6E} and $18C_{6E}$:

 $V_{\phi}^{\infty}(B_2 18C6E - 18C6E) = 52 - 54 \text{ cm}^3 \text{mol}^{-1}$ $V_{\phi}^{\infty}(C_2 18C6E - 18C6E) = 94 - 116 \text{ cm}^3 \text{mol}^{-1}$

The two cyclohexyl rings occupied a very much larger volume at infinite dilution than do the two benzene rings. Before concluding this paper it is interesting to note that the partial molar volume at infinite dilution $(V_1(x_1 = 0) = V_{\phi}^{\infty})$ for 18C6E appear to be dependent on the molar volume of the solvent, V_2° . The larger the value of V_2° the larger is $(V_1(x_1 = 0))$. This result is summarised in Figure 5.

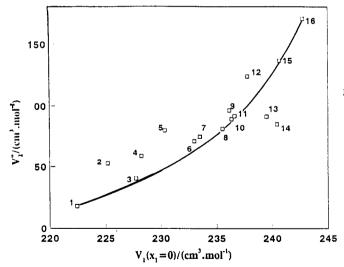
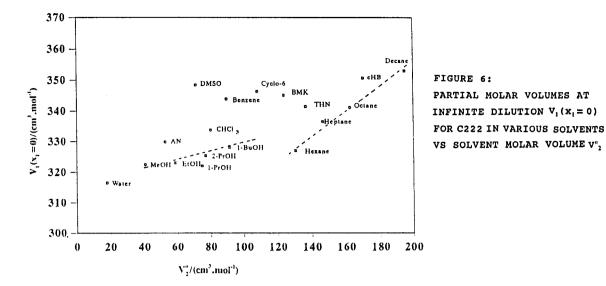


FIGURE 5:

PARTIAL MOLAR VOLUMES AT INFINITE DILUTION $V_1(x_1 = 0)$ for 18C6E IN VARIOUS SOLVENTS VS SOLVENT MOLAR VOLUMES $V''_2^{(9)}$

A similar relationship exists for C222 in various solvents as given in Figure 6. It almost appears as though the distortion of the solvent by addition of 18C6E or C222 species depends very much on the molar volume of the solvent species. The larger the molar volume of the solvent species, the greater is



the distortion of adding 18C6E or C222. The results are also independent of the polar nature of the solvent. The phenomena has been sketched in Figure 7.

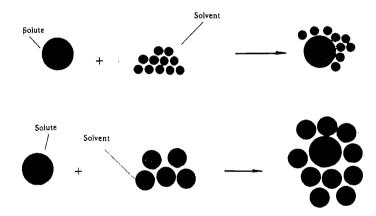


FIGURE 7: OUR PARTIAL MOLAR VOLUME AT INFINITE DILUTION Results indicate that the addition of a solute such as 18C6E or C222 produces a volume distortion which increases with increasing size of the solvent molar volume.

REFERENCES

- 1. C.J. Pederson, J. Am. Chem. Soc., 89, 7017 (1967).
- R.M. Izatt, J.S. Bradshaw, S.A. Nielson, J.D. Lamb, and J.J. Christansen, Chem Rev. <u>85</u>, 271 (1985).
- 3. L.G. Hepler, J. Phys, Chem. <u>61</u>, 1426 (1957).
- 4. T.M. Letcher, J.J. Paul and R.L. Kay, J. Solution Chem. 20, 1001 (1991).
- 5. N. Morel-Desrosiers and J.P. Morel, Nouv. J. Chim. 3, 539 (1979).
- 6. N. Morel-Desrosiers and J.P. Morel, J. Phys. Chem., <u>89</u>, 1541 (1985).
- H. Høiland, J.A. Ringseth and E. Vikingstad, J. Solution Chem. <u>7</u>, 515 (1978).
- H. Høiland, J.A. Ringseth and E. Vikingstad, J. Solution Chem. <u>8</u>, 779 (1979).
- 9. T.M. Letcher and J.D. Mercer-Chalmers, J. Solution Chem. 21, 489 (1992).